

NDIR GAS ANALYZER

DATA SHEET

ZRE

This gas analyzer (ZRE) is capable of measuring the concentration of NO,SO₂,CO₂,CO,CH₄ and O₂ components in sample gas. NO,SO₂,CO₂,CO and CH₄ are measured by non-dispersion infrared method (NDIR), while O₂ is measured by fuel cell, or zirconia method. Up to 5 components including O₂ can be measured simultaneously. This analyzer is designed with smaller physical dimensions. It is well suited for compact analyzing system designs

In addition maintenance is simplified through adoption of the single-beam system.

Optimum use as an analyzer unit of measurement system for combustion exhaust gas from refuse incinerator and boiler, or gas from various industrial furnaces.

FEATURES

1. Small and light

The size is small 133×483×418mm (H×W×D) and light (8kg).

But it is capable max. 5 component measurement in one analyzer.

2. Easy maintenance

Because of single-beam system the measurement unit is simple with no need for optical adjustment. Therefore, maintenance is easy.

3. Easy operation

Operation can be carried out smoothly in an interactive way through a large-size LCD.

4. Abundant functions

Various optional functions are available such as auto calibration control, high and low concentration alarm, remote range switch, and range identification signal, etc.

SPECIFICATIONS

Standard Specifications

Principle of measurement:

NO, SO₂, CO₂, CO, CH₄ ;

Non-dispersion infrared-ray absorption method

Single light source and single beams (single beam system)

O₂ ;Fuel cell O₂ sensor (built in) or zirconia O₂ sensor (externally installed TYPE: ZFK7) (Built in paramagnetic O₂ sensor will be next revision.)



Measurable gas components and measuring range:

	Minimum range	Maximum range
NO	0 - 200ppm	0 - 5000ppm
SO ₂	0 - 200ppm	0 - 10vol%
CO ₂	0 - 100ppm	0 - 100vol%
СО	0 - 200ppm	0 - 100vol%
CH ₄	0 - 500ppm	0 - 100vol%
O ₂ (built in fuel cell)	0 - 10vol%	0 - 25vol%
O ₂ (built-in (Paramagnetic) (External (Zirconia)	0 - 5vol%	0 - 25vol%

- Max. 5 components measurement including O₂.
- Measuring range ratio max. 1:10
- Measuring ranges are changeable between the specified minimum and maximum range

Settable one range or two ranges For possible combinations of components and ranges, refer to Table1.

Measured value indication:

Digital indication in 4 digits (LCD with back light)

- · Instantaneous value of each component
- Instantaneous value after O₂ correction (only in NO, SO₂, CO measurement with O₂)
- Average value after O₂ correction (only in NO, SO₂, CO measurement with O₂)
- O₂ average value

Analog output signals:

4 to 20mA DC or 0 to 1V DC, isolated internally from circuit and ground; 12 outputs max. max. load 550Ω for 4 to 20 mA DC

max. load 550 Ω for 4 to 20 mA DC min. load 100k Ω for 0 to 1V DC

* Refer to Table2 for the channel No. of displayed values and analog output signals.

Analog input signal:

For signal input from externally installed O₂ sensor.

Signal requirement;

 Signal from Fuji's Zirconia O₂ sensor (TYPE: ZFK7)

(2) 0 to 1V DC from an O₂ sensor Input section is not isolated. This feature is effective when an O₂ sensor is not built in.

* Externally installed O₂ sensor should be purchased separately.

Digital output: (Option)

1c contact (24V DC/1A, resistive load) max.15 outputs

max.15 outputs

Instrument error, calibration error, range identification, auto calibration status, High/Low limit alarm contact output

* All relay contacts are isolated mutually and from the internal circuit.

Digital input: (Option)

Voltage contact (Supply 12 to 24V DC/15mA

max. at ON) max. 9 inputs

Remote range switch, auto calibration remote start, remote holding, average value resetting, Isolated from the internal circuit with photocoupler.

Power supply:

Voltage rating ; 100V to 240V AC Allowable range ; 85V to 264V AC Frequency ; 50Hz/60Hz

Power consumption ; 100VA max.

Operation conditions:

Ambient temperature ;

–5°C to 45°C

(40°C max. when 2 optical system at 200V AC power source)

Ambient humidity ; 90% RH max.,

non-condensing

Storage conditions:

Ambient temperature ; -20°C to 60°C Ambient humidity ; 95% RH max., non-condensing

Dimensions (H \times W \times D):

19-inch rack mounting type: 133 x 483 x 418mm

Panel mounting type:

133 x 443 x 418mm

Mass: Approx. 8 kg

Finish color: Front panel; Black (DIC P 1000-F)

Cool gray (PANTON IC-F)

Casing; Cool gray (PANTON IC-F)

Enclosure: Steel casing, for indoor use

Material of gas-contacting parts:

Gas inlet/outlet; SUS304

Sample cell; SUS304,chloroprene rubber Infrared-ray transmitting window; CaF2 Paramagnetic O₂ sensor cell: SUS316 Fuel cell O₂ sensor cell: ABS resin Internal piping; Toaron, Teflon

Gas inlet/outlet: Rc1/4 or NPT1/4 internal thread Purge gas flow rate: 1L/min (when required)

Life time of fuel cell O_2 sensor:

2 years

Standard Functions

Output signal holding:

Output signals are held during manual and auto calibrations by activation of holding (turning "ON" its setting).

The output to be held are the ones just before start calibration mode or setting value.

It is selectable.

Indication of instantaneous values will not be held

Switch ranges:

The switch ranges function is available in manual, auto, and remote modes. Only preset switch method is effective.

Manual: Allows range to switch by key operation.

Auto: Allows range to switch from low to high

range when 90%FS or more is available

in the low range.

Allows range to switch from high to low range when 80%FS or less is available in the low range.

Remote: Voltage contact input (for measurable

components)

(Option) Allows range to switch via an external signal when remote range switch input is received.

When the contact input terminals for each component are input voltage, the first range is selected, and it is switched to the second range when the terminals are open.

* These range value are settable between original first range and second range.

Optional Functions

Remote output holding:

Output signal is held at the latest value or setting value by voltage input the remote output holding input terminals.

Holding is maintained while the voltage input the terminals. Indication of instantaneous values will not be held.

Range identification signal:

The present measuring range is identified by a contact signal.

The contact output terminals for each component turn on when the first range is selected, and when the second range is selected, the terminals are open.

Auto calibration:

Auto calibration is carried out periodically at the preset cycle.

When a standard gas cylinder for calibration and a solenoid valve for opening/ closing the gas flow line are prepared externally by the customer, calibration will be carried out with the solenoid valve drive contacts for zero calibration and each span calibration turned on/off sequentially at the set auto calibration timing.

Auto calibration cycle setting:

Auto calibration cycle is set.

Setting is variable within 1 to 99 hours (in increments of 1 hour) or 1 to 40 days (in increments of 1 day).

Gas flow time setting:

The time for flowing each calibration gas in auto calibration is set.

Settable within 60 to 900 seconds (in increments of 1 second)

Auto calibration remote start:

Auto calibration is carried out only once according to an external input signal. Calibration sequence is settable in the same way as the general auto calibration. Auto calibration is started by opening the auto calibration remote start input terminals after input voltage for 1.5 seconds or longer.

Auto zero calibration:

Auto zero calibration is carried out periodically at the preset cycle.

This cycle is independent on "Auto calibration" cycle.

When zero calibration gas and solenoid valve for opening/closing the calibration gas flow line are prepared externally by the customer, zero calibration will be carried out with the solenoid valve drive contact for zero calibration turned on/off at the set auto zero calibration timing.

Auto zero calibration cycle setting:

Auto zero calibration cycle is set.

Setting is variable within 1 to 99 hours (in increments of 1 hour) or Setting is variable within 1 to 40 days (in increments of 1 day)

Gas flow time setting:

The timing for flowing zero gas in auto zero calibration is set.

Settable 60 to 900 seconds (in increments of 1 second)

High/low limit alarm:

Alarm contact output turns on when measurement value reach the preset high or low limit alarm value.

Contacts turn on when the channel value of each channel exceeds the high alarm limit value or falls below the low alarm limit value.

Instrument error contact output:

Contacts turn on at occurrence of analyzer error No. 1, 2, 3 or 10.

Calibration error contact output:

Contacts turn on at occurrence of manual or auto calibration error (any of errors No. 4 to 9).

Auto calibration status contact outputs:

Contacts turn on during auto calibration.

O₂ correction:

Correction of measured NO, SO₂ and CO gas concentrations into values at reference O₂ concentration

Correction formula:

$$C = \frac{21-On}{21-Os} \times Cs$$

C : Sample gas concentration after O₂ correction

Cs : Measured concentration of sample gas

 O_S : Measured O_2 concentration (Limit setting: 1 to 20% O_2)

 O_n : Reference O_2 concentration (value changeable by setting.0 to 19% O_2)

Average value after O₂ correction and O₂ average value calculation:

The result of O_2 correction or instantaneous O_2 value can be outputted as an average value in the preset period of time.

Used for averaging is the moving average method in which sampling is carried out at intervals of 30 seconds.

(Output is updated every 30 seconds. It is the average value in the determined period of time just before the latest updating.) Averaging time is settable within 1 to 59 minutes (in increments of 1 minute) or 1 to 4 hours (in increments of 1 hour).

Average value resetting:

The above-mentioned output of average value is started from the initial state by opening the average value resetting input terminals after input voltage for 1.5 seconds or longer.

Output is reset by input voltage and restarted by opening

Communication function:

RS-485 (9pins D-sub) or USB (Type-B)

Half-duplex bit serial Start-stop synchronization ModbusTM protocol

Contents: Read/Write parameters

Read measurement concentration and instrument status

Remark : When connecting via RS-

232C interface, an RS-232C ↔ RS-485 converter should

be used.

Performance

Repeatability: ±0.5% of full scale
Linearity: ±1% of full scale
Zero drift: ±2% of full scale/week

In the case of auto zero calibration use

for 500 ppm or less range

Span drift: $\pm 2\%$ of full scale/week Response time (for 90% FS response) :

1 to 15 sec electrical response

Within 60 seconds including replacement ime of sampling gas (when gas flow rate

is 0.5L/min)

Gas replacement time depends on the number of measuring components, and measuring range.

Interference from other gases:

Interference component	CO ₂ analyzer	CO analyzer	CH ₄ analyzer	SO ₂ analyzer	NO analyzer
CO 1000ppm	≤1%FS	_	≤1%FS	≤1%FS	≤1%FS
CO ₂ 15%	_	≤1%FS /for 200ppm analyzer, ≤2.5%FS	≤1%FS	≤1%FS	≤1%FS
H ₂ O saturation at 20°C	≤1%FS	≤1%FS /for 500ppm analyzer, ≤2.5%FS	≤1%FS	_	_
H₂O saturation at 2°C	_	≤2.5%FS (for 200ppm) analyzer	_	≤2%FS	≤2%FS
CH ₄ 1000ppm	≤1%FS	≤1%FS	_	≤50ppm	_

EU Directive Compliance

 ϵ

LVD (2014/35/EU)

EN 61010-1

EN 62311

EMC (2014/30/EU)

EN 61326-1(Table 2)

EN 61000-3-2(Class A)

EN 61000-3-3 EN61326-2-3

RoHS (2011/65/EU+(EU)2015/863)

EN IEC63000

Standard Requirements for Sample Gas

0.5L / min ±0.2L / min Flow rate:

0 to 50°C Temperature:

10 kPa or less (Gas outlet side should be Pressure:

open to the atmospheric air.)

Dust: 100 µg/Nm³ or less in particle size of 0.3

µm or less

Mist: Unallowable

Moisture: Below a level where saturation occurs at

room temperature (condensation unallow-

able).

Below the level where saturation occurs at 2°C for CO measurement in 0 to 200 ppm range, NO measurement, and SO₂

measurement.

Corrosive component:

1 ppm or less

Standard gas for calibration:

Zero gas ; Dry N2

Span gas; Each sample gas having

concentration 90 to 100% of its measuring range (recom-

mended).

In case a zirconia O2 analyzer is installed externally and calibration is carried out on

the same calibration gas line:

Zero gas ; Dry air or atmospheric air

Span gas ; For other than O2 measure-

ment, each sample gas having concentration 90 to 100% of its measuring range For O₂ measurement, O₂ gas of 1 to 2 vol%/remains N2 gas

Installation Requirements

- Indoor use (Select a place where the equipment does not receive direct sunlight, draft/rain or radiation from hot substances. If such a place cannot be found, a roof or cover should be prepared for protection.)
- · Avoid a place where unit receives heavy vibration
- Select a place where atmospheric air is clean

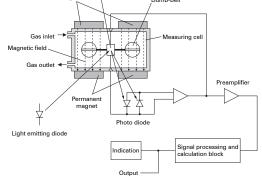
Principle diagram of NDIR type mea- Principle diagram of fuel surement

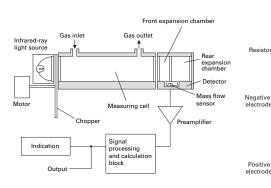
(For CO₂, CO, CH₄, SO₂, NO)

cell type measurment (For O₂)

w-w

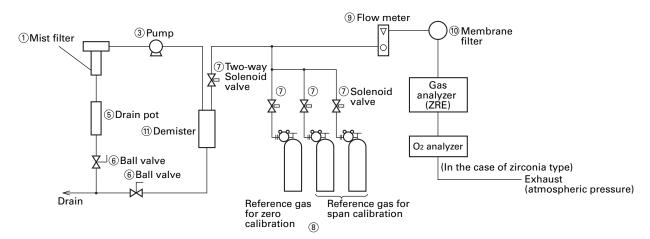
Principle diagram of paramagnetic type measurment (For O₂)



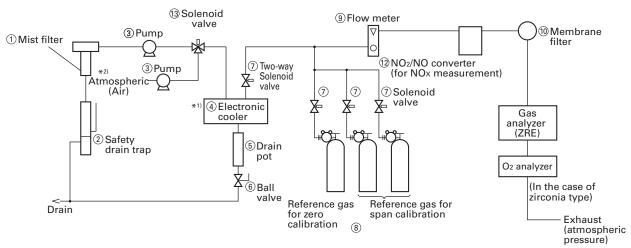


Examples of sampling system configuration including gas analyzer

To measure low moisture content (saturated at room temperature or lower) sample gas (CO, CO2, CH4)



To measure high moisture content sample gas, NO, SO₂, or CO (0 to 200 ppm range)



- *1) Be sure to use a dehumidifier such as electronic cooler for NO, SO₂, and CO analyzers of 0 to 200 ppm range (≒2°C saturation or lower).
- *2) Be sure to use auto zero calibration, in the case of 500 ppm or less range.

List of sampling devices (example)

No.	Device name	Fuji's type
1	Mist filter	ZBBK1V03-0
2	Safety drain trap	ZBH51603
3	Pump	ZBG80
4	Electoric cooler	ZBC91003
<u></u>	Drain pot	ZBH13003 (Length 255mm)
6	Ball valve	ZBFB1
7	Two-way solenoid valve	
8	Standard gas for calibration	ZBM Y04-0 (Codes in to be selected depending on application)
9	Flow meter	ZBD42203
10	Membrane filter	ZBBM2V03-0
11)	Demister	ZBH35003
12	NO ₂ /NO converter	ZDL02001
13	Three-way solenoid valve	

Note) The above is a typical configuration example. As configuration may differ depending on measuring objects, please consult us.

CODE SYMBOLS

			1 2 3 4 5 6 7 8 9 10 11 12 13 14 15 16 17 18 19 20 21 22 23 24 25 26
Digit	Description	note	ZREA 3 - 3 - 1 - 1 - 1 - 1 - 1 - 1 - 1 - 1 -
4	<housing></housing>		
	Fuji Standard 19 inch housing		A : : : : : : : : : : : : : : : : :
5	<mounting></mounting>		
	19-inch rack mounting type EIA conformity		B : : : : : : : : : : : : : : : : : : :
	19-inch rack mounting type JiS conformity		C D
6	Panel mounting type <measurable (ndir)="" component=""></measurable>	note1	P ; ; ; ; ; ; ; ; ; ; ; ; ; ; ; ; ; ;
О	Ist component 2nd component 3rd component 4th component 3rd component 4th compone		
	None	note2	U i i i i i i i i i i i i i i i i i i i
	NO	110162	T
	SO ₂		
	CO ₂		
	CO		B
	CH ₄		
	NO SO ₂ - -		
	NO CO		$ \mathbf{G} $
	CO ₂ CO - -		[7] : : : : : : : : : : : : : : : : : : :
	CH ₄ CO -		lĸl
	CO ₂ CH ₄ -		
	NO SO ₂ CO -		$ \bar{N} $
	CO ₂ CO CH ₄ -		
	NO SO ₂ CO ₂ CO		
	Others		z
7	<measurable (o<sub="" component="">2)></measurable>	note3	·
	None		Y
	External O ₂ analyzer		[1]
	External zirconia O2 sensor (ZFK7)		[2]
	Built-in fuel cell O2 sensor		3
	Built-in paramagnetic O ₂ sensor		[4] : : : : : : : : : : : : : : : : : :
8	<revision code=""></revision>		3
9	<measuring (ndir)="" range="">1st component, 1st range</measuring>	note4	
10	<measuring (ndir)="" range="">1st component, 2nd range</measuring>	note4	
11	<measuring (ndir)="" range="">2nd component, 1st range</measuring>	note4	
12	<measuring (ndir)="" range="">2nd component, 2nd range</measuring>	note4	
13	<measuring (ndir)="" range="">3rd component, 1st range</measuring>	note4	
14	<measuring (ndir)="" range="">3rd component, 2nd range</measuring>	note4	
15	<measuring (ndir)="" range="">4th component, 1st range</measuring>	note4	
16	<measuring (ndir)="" range="">4th component, 2nd range</measuring>	note4	
17	<measuring (o<sub="" range="">2)></measuring>		
	None		
	0-5/10%		
	0-5/25% 0-10/25%		B : : : : : :
	0-10/25% 0-5%		┞ ╎ ┞╶┼╌┼╌┼╌┼
	0-10%		
	0-25%		
	0-50%		v
	0-100%		
	Others		R
18	<gas connection=""></gas>		
	Rc ¹ / ₄		₁
	NPT ¹ /4		
19	<output></output>		17
	DC0-1V		IAI I I I I
	DC4-20mA		В
	DC0-1V+Communication function		
	Doc 11 Communication function		
	DC4-20mA+Communication function		
20	DC4-20mA+Communication function <language></language>		
20	DC4-20mA+Communication function <language> Janpanese</language>		
20	DC4-20mA+Communication function <language> Janpanese English</language>		J E
	DC4-20mA+Communication function <language> Janpanese English Chinese</language>		J E C
21	DC4-20mA+Communication function <language> Janpanese English Chinese <o2 and="" average="" correction="" o2="" output=""></o2></language>	note5	J
21	DC4-20mA+Communication function <language> Janpanese English Chinese <o2 and="" average="" correction="" o2="" output=""> None</o2></language>	note5	J
21	DC4-20mA+Communication function <language> Janpanese English Chinese <o2 and="" average="" correction="" o2="" output=""> None O2 correction</o2></language>	note5	J E C
21	DC4-20mA+Communication function <language> Janpanese English Chinese <o2 and="" average="" correction="" o2="" output=""> None O2 correction O2 correction and O2 correction average</o2></language>		J E C V A C
21	DC4-20mA+Communication function <language> Janpanese English Chinese <o2 and="" average="" correction="" o2="" output=""> None O2 correction O2 correction and O2 correction average <optional (dio)="" function=""></optional></o2></language>	note6	J E C V A C
21	DC4-20mA+Communication function <language> Janpanese English Chinese <o2 and="" average="" correction="" o2="" output=""> None O2 correction O2 correction and O2 correction average <optional (dio)="" function=""> FAULT A. Cal. H/L Alarm RangeID/Remote range</optional></o2></language>		J E C
21	DC4-20mA+Communication function <language> Janpanese English Chinese <o2 and="" average="" correction="" o2="" output=""> None O2 correction O2 correction and O2 correction average <optional (dio)="" function=""> FAULT A. Cal. H/L Alarm RangelD/Remote range None</optional></o2></language>	note6	J E C
21	DC4-20mA+Communication function <language> Janpanese English Chinese <o2 and="" average="" correction="" o2="" output=""> None O2 correction O2 correction and O2 correction average <optional (dio)="" function=""> FAULT A. Cal. H/L Alarm RangeID/Remote range None</optional></o2></language>	note6	J E C V A C
21	DC4-20mA+Communication function <language> Janpanese English Chinese <o2 and="" average="" correction="" o2="" output=""> None O2 correction O2 correction and O2 correction average <optional (dio)="" function=""> FAULT A. Cal. H/L Alarm RangeID/Remote range None</optional></o2></language>	note6	J E C Y A C
21	DC4-20mA+Communication function <language> Janpanese English Chinese <o2 and="" average="" correction="" o2="" output=""> None O2 correction O2 correction and O2 correction average <optional (dio)="" function=""> FAULT A. Cal. H/L Alarm RangeID/Remote range None</optional></o2></language>	note6	J E C Y A B C C
21	DC4-20mA+Communication function <language> Janpanese English Chinese <o2 and="" average="" correction="" o2="" output=""> None O2 correction O2 correction and O2 correction average <optional (dio)="" function=""> FAULT A. Cal. H/L Alarm RangelD/Remote range None O</optional></o2></language>	note6	C D
21	DC4-20mA+Communication function <language> Janpanese English Chinese <o2 and="" average="" correction="" o2="" output=""> None O2 correction O2 correction and O2 correction average <optional (dio)="" function=""> FAULT A. Cal. H/L Alarm RangeID/Remote range None O1</optional></o2></language>	note6	C D
21	DC4-20mA+Communication function <language> Janpanese English Chinese <o2 and="" average="" correction="" o2="" output=""> None O2 correction O2 correction and O2 correction average <optional (dio)="" function=""> FAULT A. Cal. H/L Alarm RangelD/Remote range None O</optional></o2></language>	note6	C
21	DC4-20mA+Communication function <language> Janpanese English Chinese <o2 and="" average="" correction="" o2="" output=""> None O2 correction O2 correction and O2 correction average <optional (dio)="" function=""> FAULT A. Cal. H/L Alarm RangeID/Remote range None O1</optional></o2></language>	note6	C D

			1 2 3 4 5 6 7 8 9 10 11 12 13 14 15 16 17 18 19 20 21 22 23 24 25 26 ← Digit
Digit	Description	note	
24	<unit></unit>		
	ppm, %		
	mg/m³, g/m³	note7	B ;
25	<adjustment></adjustment>	note8	
	For standard		
	For heat treatment furnace	note9	C
	For steel converter furnace		D
	Others		z
26	<others></others>		
	None standard		Z

<range code=""></range>	
Range	Code
None	Υ
0-100ppm	В
0-200ppm	С
0-250ppm	D
0-300ppm	S
0-500ppm	E
0-1000ppm	F
0-2000ppm	G
0-2500ppm	U
0-3000ppm	T
0-5000ppm	Н
0-1%	J
0-2%	K
0-3%	Q
0-5%	L
0-10%	M
0-20%	N
0-25%	V
0-40%	W
0-50%	P
0-70%	X
0-100%	R
Others	Z

note1)"A. Cal." must be specified at 22nd digit, in the case of 500 ppm or less range.

note2)When only O2 measurement is necessary, "Y" should be specified at the 6th digit.

note3)When "1" is specified at 7th digit, O2 pt sensor signal has to be set as 0-1V DC linear corresponding to full scale.

External zirconia O_2 sensor and external O_2 analyzer are not included in the scope of supply, and has to be separately ordered.

note4)Refer to Tables 1 for possible combination of measuring components and ranges in the data sheet.

When "Y" is specified at 6th digit, "Y" should be specified at 9th to 16th digit.

note5)O2 correction is calculated only for NO, SO2 and CO

note6) When 5 components measurement is specified, "H" must not be specified at 22nd digit.

When 4 components measurement is specified and "H" is specified at 22nd digit, 3 point is maximum for alarm output function.

note7)When "B" is specified at 24th digit, measuring range should be specified by ppm range code.

In this case NO,SO $_2$ and CO measuring range are corresponding range in mg/m 3 .

Please refer to the table shown below for the corresponding range code based on "mg/m3".

note8)When A to D is specified on the 25th digit, the analyzer will be adjusted and delivered with the following gasses.

Standard "A": balance gas N2

For heat treatment furnace "C": balance gas $30\%\,H_2$ / remains N_2

For converter "D": balance gas CO, CO2

When other adjustment is required, please specify "Z",

When "Z" is specified, please attach a list of gas composition contained in the measuring gas.

note9)When the 25th code is "C", the range code "X" and "R" are not available.

Corresponding mg/m³

		Corresponding range in mg/m ³		
Range code	Unit : ppm	NO	SO ₂	СО
С	0-200ppm	0-260mg/m ³	0-570mg/m ³	0-250mg/m ³
D	0-250ppm	0-325mg/m ³	0-700mg/m ³	0-300mg/m ³
S	0-300ppm	0-400mg/m ³	0-850mg/m ³	0-375mg/m ³
E	0-500ppm	0-650mg/m ³	0-1400mg/m ³	0-600mg/m ³
F	0-1000ppm	0-1300mg/m ³	0-2800mg/m ³	0-1250mg/m ³
G	0-2000ppm	0-2600mg/m ³	0-5600mg/m ³	0-2500mg/m ³
U	0-2500ppm	0-3300mg/m ³	0-7100mg/m ³	0-3000mg/m ³
T	0-3000ppm	0-4000mg/m ³	0-8500mg/m ³	0-3750mg/m ³
Н	0-5000ppm	0-6600mg/m ³	0-14.00g/m ³	0-6250mg/m ³

The conversion formula "ppm" unit into "mg/m³" unit. NO (mg/m³) = $1.34 \times$ NO (ppm) SO₂ (mg/m³) = $2.86 \times$ SO₂ (ppm) CO (mg/m³) = $1.25 \times$ CO (ppm)

Table 1 Measurable component and range - availability check table -

Procedure of range selection

On one component analyzer:

First determine 1st range, then select 2nd range from the right of your determination range in following tables. More than two components:

The procedure is same as one component. Difference is 2nd range in the tables.

The 2nd range in the tables for two and more components is maximum available range.

2nd range is selectable from 1st range to 2nd range(max) on the table.

1-component analyzer: CO

i compone	1-component analyzer . CO			
1st range	2nd range			
0 - 200ppm	None, 0 - 250ppm,300ppm,500ppm,1000ppm,2000ppm			
0 - 250ppm	None, 0 - 300ppm,500ppm,1000ppm,2000ppm,2500ppm			
0 - 300ppm	None, 0 - 500ppm,1000ppm,2000ppm,2500ppm			
0 - 500ppm	None, 0 - 1000ppm,2000ppm,2500ppm,3000ppm,5000ppm			
0 - 1000ppm	None, 0 - 2000ppm,2500ppm,3000ppm,5000ppm,1%			
0 - 2000ppm	None, 0 - 2500ppm,3000ppm,5000ppm,1%,2%			
0 - 2500ppm	None, 0 - 3000ppm,5000ppm,1%,2%			
0 - 3000ppm	None, 0 - 5000ppm,1%,2%			
0 - 5000ppm	None, 0 - 1%,2%,3%,5%			
0 - 1%	None, 0 - 2%,3%,5%,10%			
0 - 2%	None, 0 - 3%,5%,10%,20%			
0 - 3%	None, 0 - 5%,10%,20%			
0 - 5%	None, 0 - 10%,20%,25%,40%			
0 - 10%	None, 0 - 20%,25%,40%,50%,70%			
0 - 20%	None, 0 - 25%,40%,50%,70%,100%			
0 - 25%	None, 0 - 40%,50%,70%,100%			
0 - 40%	None, 0 - 50%,70%,100%			
0 - 50%	None, 0 - 70%,100%			
0 - 70%	None, 0 - 100%			
0 - 100%	None			

1-component analyzer: CO2

1st range 2nd range 0 - 100ppm None, 0 - 200ppm,250ppm,300ppm,500ppm,1000ppm 0 - 200ppm None, 0 - 250ppm,300ppm,500ppm,1000ppm,2000ppm 0 - 250ppm None, 0 - 300ppm,500ppm,1000ppm,2000ppm,2500ppm 0 - 300ppm None, 0 - 500ppm,1000ppm,2000ppm,2500ppm 0 - 500ppm None, 0 - 1000ppm,2000ppm,2500ppm,3000ppm,5000ppm 0 - 1000ppm None, 0 - 2000ppm,2500ppm,3000ppm,5000ppm,1% 0 - 2000ppm None, 0 - 2500ppm,3000ppm,5000ppm,1%,2% 0 - 3000ppm None, 0 - 3000ppm,5000ppm,1%,2% 0 - 3000ppm None, 0 - 5000ppm,1%,2% 0 - 5000ppm None, 0 - 1%,2%,3%,5% 0 - 1% None, 0 - 1%,2%,3%,5%,10% 0 - 2% None, 0 - 2%,3%,5%,10% 0 - 2% None, 0 - 5%,10%,20%,25% 0 - 3% None, 0 - 10%,20%,25%,40%,50% 0 - 10% None, 0 - 10%,20%,25%,40%,50%,70%,100% 0 - 20% None, 0 - 20%,25%,40%,50%,70%,100% 0 - 25% None, 0 - 20%,25%,40%,50%,70%,100% 0 - 25% None, 0 - 50%,70%,100% 0 - 25% None, 0 - 50%,70%,100% 0 - 50% None, 0 - 70%,100% 0 - 70% N		
0 - 200ppm None, 0 - 250ppm,300ppm,500ppm,1000ppm,2000ppm 0 - 250ppm None, 0 - 300ppm,500ppm,1000ppm,2000ppm,2500ppm 0 - 300ppm None, 0 - 500ppm,1000ppm,2000ppm,2500ppm 0 - 500ppm None, 0 - 1000ppm,2000ppm,2500ppm,3000ppm,5000ppm 0 - 1000ppm None, 0 - 2000ppm,2500ppm,3000ppm,5000ppm,1% 0 - 2000ppm None, 0 - 2500ppm,3000ppm,5000ppm,1%,2% 0 - 2500ppm None, 0 - 3000ppm,5000ppm,1%,2% 0 - 3000ppm None, 0 - 5000ppm,1%,2% 0 - 5000ppm None, 0 - 1%,2%,3%,5% 0 - 10 None, 0 - 2%,3%,5%,10% 0 - 2% None, 0 - 3%,5%,10%,20% 0 - 3% None, 0 - 5%,10%,20%,25% 0 - 5% None, 0 - 10%,20%,25%,40%,50%,70%,100% 0 - 20% None, 0 - 20%,25%,40%,50%,70%,100% 0 - 25% None, 0 - 40%,50%,70%,100% 0 - 25% None, 0 - 50%,70%,100% 0 - 50% None, 0 - 70%,100% 0 - 50% None, 0 - 70%,100% 0 - 70% None, 0 - 100%	1st range	2nd range
0 - 250ppm None, 0 - 300ppm,500ppm,1000ppm,2000ppm,2500ppm 0 - 300ppm None, 0 - 500ppm,1000ppm,2000ppm,2500ppm 0 - 500ppm None, 0 - 1000ppm,2000ppm,2500ppm,3000ppm,5000ppm 0 - 1000ppm None, 0 - 2000ppm,2500ppm,3000ppm,5000ppm,1% 0 - 2000ppm None, 0 - 2500ppm,3000ppm,5000ppm,1%,2% 0 - 2500ppm None, 0 - 3000ppm,5000ppm,1%,2% 0 - 3000ppm None, 0 - 5000ppm,1%,2% 0 - 5000ppm None, 0 - 1%,2%,3%,5% 0 - 1% None, 0 - 2%,3%,5%,10% 0 - 2% None, 0 - 3%,5%,10%,20% 0 - 3% None, 0 - 5%,10%,20%,25% 0 - 5% None, 0 - 10%,20%,25%,40%,50%,70%,100% 0 - 20% None, 0 - 20%,25%,40%,50%,70%,100% 0 - 25% None, 0 - 40%,50%,70%,100% 0 - 25% None, 0 - 50%,70%,100% 0 - 50% None, 0 - 50%,70%,100% 0 - 50% None, 0 - 70%,100% 0 - 50% None, 0 - 70%,100% 0 - 70% None, 0 - 100%	0 - 100ppm	None, 0 - 200ppm,250ppm,300ppm,500ppm,1000ppm
0 - 300ppm None, 0 - 500ppm,1000ppm,2500ppm,2500ppm 0 - 500ppm None, 0 - 1000ppm,2000ppm,2500ppm,3000ppm,5000ppm 0 - 1000ppm None, 0 - 2000ppm,2500ppm,3000ppm,5000ppm,1% 0 - 2000ppm None, 0 - 2500ppm,3000ppm,5000ppm,1%,2% 0 - 2500ppm None, 0 - 3000ppm,5000ppm,1%,2% 0 - 3000ppm None, 0 - 5000ppm,1%,2% 0 - 5000ppm None, 0 - 1%,2%,3%,5% 0 - 1% None, 0 - 2%,3%,5%,10% 0 - 2% None, 0 - 3%,5%,10%,20% 0 - 3% None, 0 - 5%,10%,20%,25% 0 - 5% None, 0 - 10%,20%,25%,40%,50% 0 - 10% None, 0 - 20%,25%,40%,50%,70%,100% 0 - 20% None, 0 - 25%,40%,50%,70%,100% 0 - 25% None, 0 - 40%,50%,70%,100% 0 - 40% None, 0 - 50%,70%,100% 0 - 50% None, 0 - 50%,70%,100% 0 - 50% None, 0 - 70%,100% 0 - 50% None, 0 - 70%,100% 0 - 50% None, 0 - 70%,100%	0 - 200ppm	None, 0 - 250ppm,300ppm,500ppm,1000ppm,2000ppm
0 - 500ppm None, 0 - 1000ppm,2000ppm,2500ppm,3000ppm,5000ppm 0 - 1000ppm None, 0 - 2000ppm,2500ppm,3000ppm,5000ppm,1% 0 - 2000ppm None, 0 - 2500ppm,3000ppm,5000ppm,1%,2% 0 - 2500ppm None, 0 - 3000ppm,5000ppm,1%,2% 0 - 3000ppm None, 0 - 5000ppm,1%,2% 0 - 5000ppm None, 0 - 1%,2%,3%,5% 0 - 1% None, 0 - 2%,3%,5%,10% 0 - 2% None, 0 - 3%,5%,10%,20% 0 - 3% None, 0 - 5%,10%,20%,25% 0 - 5% None, 0 - 10%,20%,25%,40%,50% 0 - 10% None, 0 - 20%,25%,40%,50%,70%,100% 0 - 20% None, 0 - 25%,40%,50%,70%,100% 0 - 25% None, 0 - 40%,50%,70%,100% 0 - 30% None, 0 - 50%,70%,100% 0 - 25% None, 0 - 50%,70%,100% 0 - 30% None, 0 - 50%,70%,100% 0 - 25% None, 0 - 50%,70%,100% 0 - 30% None, 0 - 50%,70%,100%	0 - 250ppm	None, 0 - 300ppm,500ppm,1000ppm,2000ppm,2500ppm
0 - 1000ppm None, 0 - 2000ppm,2500ppm,3000ppm,5000ppm,1% 0 - 2000ppm None, 0 - 2500ppm,3000ppm,5000ppm,1%,2% 0 - 2500ppm None, 0 - 3000ppm,5000ppm,1%,2% 0 - 3000ppm None, 0 - 5000ppm,1%,2% 0 - 5000ppm None, 0 - 1%,2%,3%,5% 0 - 1% None, 0 - 2%,3%,5%,10% 0 - 2% None, 0 - 3%,5%,10%,20% 0 - 3% None, 0 - 5%,10%,20%,25% 0 - 5% None, 0 - 10%,20%,25%,40%,50% 0 - 10% None, 0 - 20%,25%,40%,50%,70%,100% 0 - 20% None, 0 - 25%,40%,50%,70%,100% 0 - 25% None, 0 - 40%,50%,70%,100% 0 - 40% None, 0 - 50%,70%,100% 0 - 50% None, 0 - 70%,100% 0 - 50% None, 0 - 70%,100% 0 - 70% None, 0 - 100%	0 - 300ppm	None, 0 - 500ppm,1000ppm,2000ppm,2500ppm
0 - 2000ppm None, 0 - 2500ppm,3000ppm,5000ppm,1%,2% 0 - 2500ppm None, 0 - 3000ppm,5000ppm,1%,2% 0 - 3000ppm None, 0 - 5000ppm,1%,2% 0 - 5000ppm None, 0 - 1%,2%,3%,5% 0 - 1% None, 0 - 2%,3%,5%,10% 0 - 2% None, 0 - 3%,5%,10%,20% 0 - 3% None, 0 - 5%,10%,20%,25% 0 - 5% None, 0 - 10%,20%,25%,40%,50% 0 - 10% None, 0 - 20%,25%,40%,50%,70%,100% 0 - 20% None, 0 - 25%,40%,50%,70%,100% 0 - 25% None, 0 - 40%,50%,70%,100% 0 - 40% None, 0 - 50%,70%,100% 0 - 50% None, 0 - 70%,100% 0 - 50% None, 0 - 70%,100% 0 - 70% None, 0 - 100%	0 - 500ppm	None, 0 - 1000ppm,2000ppm,2500ppm,3000ppm,5000ppm
0 - 2500ppm None, 0 - 3000ppm,5000ppm,1%,2% 0 - 3000ppm None, 0 - 5000ppm,1%,2% 0 - 5000ppm None, 0 - 1%,2%,3%,5% 0 - 1% None, 0 - 2%,3%,5%,10% 0 - 2% None, 0 - 3%,5%,10%,20% 0 - 3% None, 0 - 5%,10%,20%,25% 0 - 5% None, 0 - 10%,20%,25%,40%,50% 0 - 10% None, 0 - 20%,25%,40%,50%,70%,100% 0 - 20% None, 0 - 25%,40%,50%,70%,100% 0 - 25% None, 0 - 40%,50%,70%,100% 0 - 40% None, 0 - 50%,70%,100% 0 - 50% None, 0 - 70%,100% 0 - 50% None, 0 - 70%,100% 0 - 70% None, 0 - 100%	0 - 1000ppm	None, 0 - 2000ppm,2500ppm,3000ppm,5000ppm,1%
0 - 3000ppm None, 0 - 5000ppm, 1%, 2% 0 - 5000ppm None, 0 - 1%, 2%, 3%, 5% 0 - 1% None, 0 - 2%, 3%, 5%, 10% 0 - 2% None, 0 - 3%, 5%, 10%, 20% 0 - 3% None, 0 - 5%, 10%, 20%, 25% 0 - 5% None, 0 - 10%, 20%, 25%, 40%, 50% 0 - 10% None, 0 - 20%, 25%, 40%, 50%, 70%, 100% 0 - 20% None, 0 - 25%, 40%, 50%, 70%, 100% 0 - 25% None, 0 - 40%, 50%, 70%, 100% 0 - 40% None, 0 - 50%, 70%, 100% 0 - 50% None, 0 - 70%, 100% 0 - 70% None, 0 - 100%	0 - 2000ppm	None, 0 - 2500ppm,3000ppm,5000ppm,1%,2%
0 - 5000ppm None, 0 - 1%,2%,3%,5% 0 - 1% None, 0 - 2%,3%,5%,10% 0 - 2% None, 0 - 3%,5%,10%,20% 0 - 3% None, 0 - 5%,10%,20%,25% 0 - 5% None, 0 - 10%,20%,25%,40%,50% 0 - 10% None, 0 - 20%,25%,40%,50%,70%,100% 0 - 20% None, 0 - 25%,40%,50%,70%,100% 0 - 25% None, 0 - 40%,50%,70%,100% 0 - 40% None, 0 - 50%,70%,100% 0 - 50% None, 0 - 70%,100% 0 - 70% None, 0 - 100%	0 - 2500ppm	None, 0 - 3000ppm,5000ppm,1%,2%
0 - 1% None, 0 - 2%,3%,5%,10% 0 - 2% None, 0 - 3%,5%,10%,20% 0 - 3% None, 0 - 5%,10%,20%,25% 0 - 5% None, 0 - 10%,20%,25%,40%,50% 0 - 10% None, 0 - 20%,25%,40%,50%,70%,100% 0 - 20% None, 0 - 25%,40%,50%,70%,100% 0 - 25% None, 0 - 40%,50%,70%,100% 0 - 40% None, 0 - 50%,70%,100% 0 - 50% None, 0 - 70%,100% 0 - 50% None, 0 - 70%,100% 0 - 70% None, 0 - 100%	0 - 3000ppm	None, 0 - 5000ppm,1%,2%
0 - 2% None, 0 - 3%,5%,10%,20% 0 - 3% None, 0 - 5%,10%,20%,25% 0 - 5% None, 0 - 10%,20%,25%,40%,50% 0 - 10% None, 0 - 20%,25%,40%,50%,70%,100% 0 - 20% None, 0 - 25%,40%,50%,70%,100% 0 - 25% None, 0 - 40%,50%,70%,100% 0 - 40% None, 0 - 50%,70%,100% 0 - 50% None, 0 - 70%,100% 0 - 50% None, 0 - 70%,100% 0 - 70% None, 0 - 100%	0 - 5000ppm	None, 0 - 1%,2%,3%,5%
0 - 3% None, 0 - 5%,10%,20%,25% 0 - 5% None, 0 - 10%,20%,25%,40%,50% 0 - 10% None, 0 - 20%,25%,40%,50%,70%,100% 0 - 20% None, 0 - 25%,40%,50%,70%,100% 0 - 25% None, 0 - 40%,50%,70%,100% 0 - 40% None, 0 - 50%,70%,100% 0 - 50% None, 0 - 70%,100% 0 - 70% None, 0 - 100%	0 - 1%	None, 0 - 2%,3%,5%,10%
0 - 5% None, 0 - 10%,20%,25%,40%,50% 0 - 10% None, 0 - 20%,25%,40%,50%,70%,100% 0 - 20% None, 0 - 25%,40%,50%,70%,100% 0 - 25% None, 0 - 40%,50%,70%,100% 0 - 40% None, 0 - 50%,70%,100% 0 - 50% None, 0 - 70%,100% 0 - 70% None, 0 - 100%	0 - 2%	None, 0 - 3%,5%,10%,20%
0 - 10% None, 0 - 20%,25%,40%,50%,70%,100% 0 - 20% None, 0 - 25%,40%,50%,70%,100% 0 - 25% None, 0 - 40%,50%,70%,100% 0 - 40% None, 0 - 50%,70%,100% 0 - 50% None, 0 - 70%,100% 0 - 70% None, 0 - 100%	0 - 3%	None, 0 - 5%,10%,20%,25%
0 - 20% None, 0 - 25%,40%,50%,70%,100% 0 - 25% None, 0 - 40%,50%,70%,100% 0 - 40% None, 0 - 50%,70%,100% 0 - 50% None, 0 - 70%,100% 0 - 70% None, 0 - 100%	0 - 5%	None, 0 - 10%,20%,25%,40%,50%
0 - 25% None, 0 - 40%,50%,70%,100% 0 - 40% None, 0 - 50%,70%,100% 0 - 50% None, 0 - 70%,100% 0 - 70% None, 0 - 100%	0 - 10%	None, 0 - 20%,25%,40%,50%,70%,100%
0 - 40% None, 0 - 50%,70%,100% 0 - 50% None, 0 - 70%,100% 0 - 70% None, 0 - 100%	0 - 20%	None, 0 - 25%,40%,50%,70%,100%
0 - 50% None, 0 - 70%,100% 0 - 70% None, 0 - 100%	0 - 25%	None, 0 - 40%,50%,70%,100%
0 - 70% None, 0 - 100%	0 - 40%	None, 0 - 50%,70%,100%
	0 - 50%	None, 0 - 70%,100%
0 - 100% None	0 - 70%	None, 0 - 100%
	0 - 100%	None

2-component analyzer: NO/SO2

2 component analyzer : 140/002				
1-component : NO			2-componen	t : SO ₂
1st range	2nd range (max.)	_	1st range	2nd range (max.)
0 - 200ppm	0 - 2000ppm		0 - 200ppm	0 - 2000ppm
0 - 250ppm	0 - 2500ppm		0 - 250ppm	0 - 2500ppm
0 - 300ppm	0 - 2500ppm		0 - 300ppm	0 - 2500ppm
0 - 500ppm	0 - 5000ppm		0 - 500ppm	0 - 5000ppm
0 - 1000ppm	0 - 5000ppm	≺	0 - 1000ppm	0 - 5000ppm
0 - 2000ppm	0 - 5000ppm		0 - 2000ppm	0 - 5000ppm
0 - 2500ppm	0 - 5000ppm		0 - 2500ppm	0 - 5000ppm
0 - 3000ppm	0 - 5000ppm		0 - 3000ppm	0 - 5000ppm
0 - 5000ppm	None		0 - 5000ppm	None
•		-		

• The 2nd component should be selected as shown in the right table.

1-component analyzer: NO

1 compone	in analyzor i i i o
1st range	2nd range
0 - 200ppm	None, 0 - 250ppm,300ppm,500ppm,1000ppm,2000ppm
0 - 250ppm	None, 0 - 300ppm,500ppm,1000ppm,2000ppm,2500ppm
0 - 300ppm	None, 0 - 500ppm,1000ppm,2000ppm,2500ppm
0 - 500ppm	None, 0 - 1000ppm,2000ppm,2500ppm,3000ppm,5000ppm
0 - 1000ppm	None, 0 - 2000ppm,2500ppm,3000ppm,5000ppm
0 - 2000ppm	None, 0 - 2500ppm,3000ppm,5000ppm
0 - 2500ppm	None, 0 - 3000ppm,5000ppm
0 - 3000ppm	None, 0 - 5000ppm
0 - 5000ppm	None

1-component analyzer : SO2

1st range	2nd range
0 - 200ppm	None, 0 - 250ppm,300ppm,500ppm,1000ppm,2000ppm
0 - 250ppm	None, 0 - 300ppm,500ppm,1000ppm,2000ppm,2500ppm
0 - 300ppm	None, 0 - 500ppm,1000ppm,2000ppm,2500ppm
0 - 500ppm	None, 0 - 1000ppm,2000ppm,2500ppm,3000ppm,5000ppm
0 - 1000ppm	None, 0 - 2000ppm,2500ppm,3000ppm,5000ppm,1%
0 - 2000ppm	None, 0 - 2500ppm,3000ppm,5000ppm,1%,2%
0 - 2500ppm	None, 0 - 3000ppm,5000ppm,1%,2%
0 - 3000ppm	None, 0 - 5000ppm,1%,2%
0 - 5000ppm	None, 0 - 1%,2%,3%,5%
0 - 1%	None, 0 - 2%,3%,5%,10%
0 - 2%	None, 0 - 3%,5%,10%
0 - 3%	None, 0 - 10%
0 - 5%	None, 0 - 10%
0 - 10%	None

1-component analyzer : CH4

1st range	2nd range
0 - 500ppm	None, 0 - 1000ppm,2000ppm,2500ppm,3000ppm,5000ppm
0 - 1000ppm	None, 0 - 2000ppm,2500ppm,3000ppm,5000ppm,1%
0 - 2000ppm	None, 0 - 2500ppm,3000ppm,5000ppm,1%,2%
0 - 2500ppm	None, 0 - 3000ppm,5000ppm,1%,2%
0 - 3000ppm	None, 0 - 5000ppm,1%,2%
0 - 5000ppm	None, 0 - 1%,2%,3%,5%
0 - 1%	None, 0 - 2%,3%,5%,10%
0 - 2%	None, 0 - 3%,5%,10%,20%
0 - 3%	None, 0 - 5%,10%,20%,25%
0 - 5%	None, 0 - 10%,20%,25%,40%,50%
0 - 10%	None, 0 - 20%,25%,40%,50%,70%,100%
0 - 20%	None, 0 - 25%,40%,50%,70%,100%
0 - 25%	None, 0 - 40%,50%,70%,100%
0 - 40%	None, 0 - 50%,70%,100%
0 - 50%	None, 0 - 70%,100%
0 - 70%	None, 0 - 100%
0 - 100%	None

2-component analyzer: NO/CO

2 component analyzer : 140/00				
1-componen	t : NO		2-componen	t : CO
1st range	2nd range (max.)		1st range	2nd range (max.)
0 - 200ppm	0 - 2000ppm		0 - 200ppm	0 - 2000ppm
0 - 250ppm	0 - 2500ppm		0 - 250ppm	0 - 2500ppm
0 - 300ppm	0 - 2500ppm		0 - 300ppm	0 - 2500ppm
0 - 500ppm	0 - 5000ppm		0 - 500ppm	0 - 5000ppm
0 - 1000ppm	0 - 5000ppm	├	0 - 1000ppm	0 - 5000ppm
0 - 2000ppm	0 - 5000ppm		0 - 2000ppm	0 - 5000ppm
0 - 2500ppm	0 - 5000ppm		0 - 2500ppm	0 - 5000ppm
0 - 3000ppm	0 - 5000ppm		0 - 3000ppm	0 - 5000ppm
0 - 5000ppm	None		0 - 5000ppm	None

• The 2nd component should be selected as shown in the right table.

2-component analyzer : CO₂/CO

1-component	: CO ₂	2-component : CO
1st range	2nd range (max.)	
0-100ppm	0-1000ppm	0-200/2000ppm, 0-250/2500ppm, 0-300/2500ppm, 0-500/2500ppm, 0-1000/2500ppm, 0-2000/2500ppm, 0-2500ppm
0-200ppm	0-2000ppm	0-200/2000ppm, 0-250/2500ppm, 0-300/2500ppm, 0-500/5000ppm, 0-1000/5000ppm, 0-200/5000ppm, 0-2500/5000ppm, 0-3000ppm/2%, 0-5000ppm/3%, 0-1/3%, 0-2/3%,
0-250ppm	0-2500ppm	0.3%
0-300ppm		
0-500ppm		
0-500ppm	0-5000ppm	0-500/5000ppm, 0-1000/5000ppm, 0-2000/5000ppm, 0-2500/5000ppm, 0-3000ppm/2%, 0-5000ppm/3%, 0-1/3%, 0-2/3%, 0-3%
0-1000ppm	0-5000ppm	0-200/2000ppm, 0-250/2500ppm, 0-300/2500ppm, 0-500/5000ppm, 0-1000ppm/1%, 0-2000ppm/2%, 0-2500ppm/2%, 0-3000ppm/2%, 0-5000ppm/5%, 0-1/10%, 0-2/10%,
0-2000ppm		0-3/10%, 0-5/40%, 0-10/50%, 0-20/50%, 0-25/50%, 0-40/50%, 0-50%
0-1000ppm	0-1%	$0.500/5000 ppm \ , 0.1000 ppm/1\%, \ 0.2000 ppm/2\%, \ 0.2500 ppm/2\%, \ 0.3000 ppm/2\%, \ 0.5000 ppm/5\%, \ 0.1/10\%, \ 0.2/10\%, \ 0.3/10\%, \ 0.5/40\%, \ 0.10/50\%, \ 0.20/50\%, \ 0.20/50\%, \ 0.40/50\%, \ 0.5$
0-2000ppm	0-1%	$0.500/5000 ppm \ , 0.1000 ppm/1\%, \ 0.2000 ppm/2\%, \ 0.2500 ppm/2\%, \ 0.3000 ppm/2\%, \ 0.5000 ppm/5\%, \ 0.1/10\%, \ 0.2/10\%, \ 0.3/20\%, \ 0.5/40\%, \ 0.10/50\%, \ 0.20/50\%, \ 0.20/50\%, \ 0.40/50\%, \ 0.40/50\%, \ 0.500 ppm/2\%, \ 0.500 ppm/2\%$
0-2000ppm	0-2%	0-2000ppm/2%, 0-2500ppm/2%, 0-3000ppm/2%, 0-5000ppm/5%, 0-1/10%, 0-2/10%, 0-3/20%, 0-5/40%, 0-10/50%, 0-20/50%, 0-25/50%, 0-40/50%, 0-50%
0-2500ppm	0-1%	0-200/2000 ppm, 0-250/2500 ppm, 0-300/2500 ppm, 0-500/5000 ppm, 0-1000 ppm/1%, 0-2000 ppm/2%, 0-2500 ppm/2%, 0-3000 ppm/2%, 0-5000 ppm/5%, 0-1/10%, 0-2/10%, 0-1/10
		0-3/20%, 0-5/40%, 0-10/50%, 0-20/50%, 0-25/50%, 0-40/50%, 0-50%
0-2500ppm	0-2%	0-200/2000 ppm, 0-250/2500 ppm, 0-300/2500 ppm, 0-2000 ppm/2%, 0-2500 ppm/2%, 0-3000 ppm/2%, 0-5000 ppm/5%, 0-1/10%, 0-2/10%, 0-3/20%, 0-5/40%, 0-10/50%,
		0-20/50%, 0-25/50%, 0-40/50%, 0-50%
0-3000ppm	0-1%	0-200/2000 ppm, 0-250/2500 ppm, 0-300/2500 ppm, 0-500/5000 ppm, 0-1000 ppm/1%, 0-2000 ppm/2%, 0-2500 ppm/2%, 0-3000 ppm/2%, 0-5000 ppm/5%, 0-1/10%, 0-2/10%, 0-1/10
		0-3/20%, 0-5/40%, 0-10/70%, 0-20/100%, 0-25/100%, 0-40/100%, 0-50/100%, 0-70/100%, 0-100%
0-3000ppm	0-2%	0.200/2000 ppm, 0.250/2500 ppm, 0.300/2500 ppm, 0.1000 ppm/1%, 0.2000 ppm/2%, 0.2500 ppm/2%, 0.3000 ppm/2%, 0.5000 ppm/5%, 0.1/10%, 0.2/10%, 0.3/20%, 0.5/25%, 0.1/10%, 0.2/10%, 0.3/20%, 0.5/25%, 0.1/10%, 0.3/20%, 0.5/25%, 0.1/10%, 0.3/20%, 0.5/25%, 0.1/10%, 0.3/20%, 0.3/20%, 0.5/25%, 0.1/20%, 0.3/
		0-10/70%,0-20/100%, 0-25/100%, 0-40/100%, 0-50/100%, 0-70/100%, 0-100%
0-5000ppm	0-3%	0.500/5000 ppm, 0.1000 ppm/1%, 0.2000 ppm/2%, 0.2500 ppm/2%, 0.3000 ppm/2%, 0.5000 ppm/1%, 0.1/5%, 0.2/10%, 0.3/10%, 0.5/40%, 0.10/70%, 0.20/100%, 0.20/10
0-1%	0-5%	0-25/100%, 0-40/100%, 0-50/100%, 0-70/100%, 0-100%
0-2%	0-5%	
0-5000ppm	0-5%	0-500/5000ppm, 0-1000ppm/1%, 0-2000ppm/2%, 0-2500ppm/2%, 0-3000ppm/1%, 0-5000ppm/1%, 0-1/5%, 0-2/10%, 0-3/20%, 0-5/40%, 0-10/50%, 0-20/100%, 0-25/100%, 0-40/100%, 0-50/100%, 0-70/100%, 0-100%
0-1%	0-10%	0-500/5000ppm, 0-1000ppm/1%, 0-2000ppm/1%, 0-2500ppm/1%, 0-3000ppm/1%, 0-5000ppm/1%, 0-1/5%, 0-2/10%, 0-3/20%, 0-5/25%, 0-10/70%, 0-20/100%,
		0-25/100%, 0-40/100%, 0-50/100%, 0-70/100%, 0-100%
0-2%	0-20%	0-500/5000ppm, 0-1000ppm/1%, 0-2000ppm/1%, 0-2500ppm/1%, 0-3000ppm/1%, 0-5000ppm/1%, 0-1/5%, 0-2/10%, 0-3/20%, 0-5/40%, 0-10/50%, 0-20/100%,
		0-25/100%, 0-40/100%, 0-50/100%, 0-70/100%, 0-100%
0-2%	0-10%	0-500/5000ppm, 0-1000ppm/1%, 0-2000ppm/1%, 0-2500ppm/1%, 0-3000ppm/1%, 0-5000ppm/1%, 0-1/5%, 0-2/10%, 0-3/20%, 0-5/40%, 0-10/70%, 0-20/100%,
0-3%	0-25%	0-25/100%, 0-40/100%, 0-50/100%, 0-70/100%, 0-100%
0-5%	0-50%	
0-10%	0-100%	0-1000ppm/1%, 0-2000ppm/1%, 0-2500ppm/1%, 0-3000ppm/1%, 0-5000ppm/1%, 0-1/5%, 0-2/10%, 0-3/20%, 0-5/40%,
0-20%		0-10/70%, 0-20/100%, 0-25/100%, 0-40/100%, 0-50/100%, 0-70/100%, 0-100%
0-25%		
0-40%		
0-50%		
0-70%		
0-100%	None	

2-component analyzer : CH₄/CO

2-component	analyzer: CH	a/CO		
1-component	: CH4	2-component : CO		
1st range	2nd range (max.)	1st range/2nd range (max.)		
0-500ppm	0-5000ppm	0-200/2000ppm, 0-250/2500ppm, 0-300/2500ppm, 0-500/2500ppm, 0-1000/2500ppm, 0-2000/2500ppm		
0-1000ppm	0-5000ppm	0-200/2000ppm, 0-250/2500ppm, 0-300/2500ppm, 0-500/5000ppm, 0-1000/5000ppm, 0-2000/5000ppm, 0-2500/5000ppm, 0-3000/5000ppm		
0-1000ppm	0-1%	0-500/5000ppm, 0-1000/5000ppm, 0-2000/5000ppm, 0-2500/5000ppm, 0-3000/5000ppm		
0-2000ppm	0-5000ppm	0-200/2000ppm, 0-250/2500ppm, 0-300/2500ppm, 0-500/5000ppm, 0-1000ppm/1%, 0-2000ppm/1%, 0-2500ppm/1%, 0-3000ppm/1%, 0-5000ppm/5%, 0-1/5%, 0-2/20%,		
		0-3/20%, 0-5/20%, 0-10/20%		
0-2500ppm	0-5000ppm	0-200/2000ppm, 0-250/2500ppm, 0-300/2500ppm, 0-500/5000ppm, 0-1000ppm/1%, 0-2000ppm/1%, 0-2500ppm/1% 0-3000ppm/1%,		
0-3000ppm	1	0-5000ppm/5%, 0-1/5%, 0-2/20%, 0-3/20%, 0-5/25%, 0-10/25%		
0-2000ppm	0-1%	0-500/5000ppm, 0-1000ppm/1%, 0-2000ppm/1%, 0-2500ppm/1%, 0-3000ppm/1%, 0-5000ppm/5%, 0-1/5%, 0-2/20%, 0-3/20%, 0-5/20%, 0-10/20%		
0-2500ppm	0-1%	0-500/5000ppm, 0-1000ppm/1%, 0-2000ppm/1%, 0-2500ppm/1%, 0-3000ppm/1%, 0-5000ppm/5%, 0-1/5%, 0-2/20%, 0-3/20%, 0-5/25%, 0-10/25%		
0-3000ppm				
0-2000ppm	0-2%	0-1000ppm/1%, 0-2000ppm/1%, 0-2500ppm/1%, 0-3000ppm/1%, 0-5000ppm/5%, 0-1/5%, 0-2/20%, 0-3/20%, 0-5/20%, 0-10/20%		
0-2500ppm	0-2%	0-1000ppm/1%, 0-2000ppm/1%, 0-2500ppm/1%, 0-3000ppm/1%, 0-5000ppm/5%, 0-1/5%, 0-2/20%, 0-3/20%, 0-5/25%, 0-10/25%		
0-3000ppm	1 2 2 70	. 10, о в в 10, о 10,		
0-5000ppm	0-1%	0-500/5000ppm, 0-1000ppm/1%, 0-2000ppm/1%, 0-2500ppm/1%, 0-3000ppm/1%, 0-5000ppm/5%, 0-1/5%, 0-2/10%, 0-3/10%, 0-5/50%, 0-10/50%, 0-20/50%,		
О ООООРР	0 170	0-25/50%, 0-40/50%, 0-50%		
0-5000ppm	0-3%	D-1000ppm/1%		
0-5000ppm	0-5%	0-1000ppm/1%, 0-2000ppm/1%, 0-25000ppm/1%, 0-5000ppm/5%, 0-1/5%, 0-2/5%, 0-3/20%, 0-5/25%, 0-1/5/0%, 0-20/50%, 0-25/50%, 0-40/50%, 0-50/		
0-3000ppiii 0-1%	0-5%	0-500/5000ppm 0-1000ppm/1%, 0-2000ppm/1%, 0-2500ppm/1%, 0-3000ppm/1%, 0-5000ppm/5%, 0-1/10%, 0-2/10%, 0-3/20%, 0-5/40%, 0-10/70%, 0-20/10%		
0-170	0-570	0-25/1098, 0-40/1008, 0-50/1098, 0-70/100%, 0-100%		
0-1%	0-10%	0-500/5000ppm, 0-1000ppm/1%, 0-2000ppm/1%, 0-2500ppm/1%, 0-3000ppm/1%, 0-5000ppm/1%, 0-1/10%, 0-2/10%, 0-3/10%, 0-5/40%, 0-10/50%, 0-20/100%,		
0-176	0-1076	0-25/103%, 0-4/103%, 0-50/103%, 0-70/103%, 0-100%		
0-2%	0-10%	0-500/5000ppm, 0-1000ppm/1%, 0-2000ppm/2%, 0-2500ppm/2%, 0-3000ppm/2%, 0-5000ppm/2%, 0-1/5%, 0-2/20%, 0-3/20%, 0-5/40%, 0-10/70%, 0-20/100%,		
0-2 /0	0-10 /6	0-25/100%, 0-40/100%, 0-50/100%, 0-70/100%, 0-100%		
0-2%	0-20%	D-500/5000ppm, 0-1000ppm/1%, 0-2000ppm/2%, 0-2500ppm/2%, 0-3000ppm/2%, 0-5000ppm/2%, 0-1/5%, 0-2/20%, 0-3/20%, 0-5/20%, 0-10/70%, 0-20/100%,		
0-2 /0	0-20 /6	0-25/1098, 0-40/1008, 0-50/1098, 0-70/100%, 0-10/1098, 0-3000ppiii/2/8, 0-3000ppiii/2/8, 0-3/20/		
0-3%	0-10%	0-500/5000ppm, 0-1000ppm/1%, 0-2000ppm/2%, 0-2500ppm/2%, 0-3000ppm/2%, 0-5000ppm/2%, 0-1/10%, 0-2/20%, 0-3/20%, 0-5/40%, 0-10/70%, 0-20/100%,		
0-3%	0-10%			
0-3%	0-25%	0-25/100%, 0-40/100%, 0-50/100%, 0-70/100%, 0-100% 0-1000ppm/1%, 0-2000ppm/2%, 0-2500ppm/2%, 0-3000ppm/2%, 0-5000ppm/2%, 0-1/5%, 0-2/20%, 0-3/20%, 0-5/20%, 0-10/70%, 0-20/100%, 0-25/100%, 0-40/100%,		
0-3%	0-25%			
0.50/	0.050/	0-50/100%, 0-70/100%, 0-100%		
0-5%	0-25%	0-1000ppm/1%, 0-2000ppm/1%, 0-2500ppm/1%, 0-3000ppm/1%, 0-5000ppm/5%, 0-1/5%, 0-2/20%, 0-3/20%, 0-5/25%, 0-10/70%, 0-20/100%, 0-25/100%, 0-40/100%, 0-25/100%, 0-40/100%, 0-20/1		
2 = 2/		0-50/100%, 0-70/100%, 0-100%		
0-5%	0-50%	0-1000ppm/1%, 0-2000ppm/1%, 0-2500ppm/1%, 0-3000ppm/1%, 0-5000ppm/5%, 0-1/5%, 0-2/5%, 0-3/10%, 0-10/70%, 0-20/100%, 0-25/100%, 0-40/100%,		
0.1001	0.000	0-50/100%, 0-70/100%, 0-100%		
0-10%	0-50%	0-1000ppm/1%, 0-2000ppm/1%, 0-2500ppm/1%, 0-3000ppm/1%, 0-5000ppm/5%, 0-1/10%, 0-2/10%, 0-5/25%, 0-20/100%, 0-5/5/00%, 0-40/100%,		
		0-50/100%, 0-70/100%, 0-100%		
0-10%	0-100%	0-5000ppm/1%, 0-1/10%, 0-2/10%, 0-3/10%, 0-5/25%, 0-20/100%, 0-25/100%, 0-40/100%, 0-50/100%, 0-70/100%, 0-70/100%, 0-100%		
0-20%	0-50%	0-1000ppm/1%, 0-2000ppm/1%, 0-2500ppm/1%, 0-3000ppm/1%, 0-5000ppm/5%, 0-1/10%, 0-2/20%, 0-3/20%, 0-5/25%,		
0-25%		0-10/50%, 0-20/100%, 0-25/100%, 0-40/100%, 0-50/100%, 0-70/100%, 0-100%		
0-40%				
0-20%	0-100%	0-5000ppm/1%, 0-1/10%, 0-2/20%, 0-3/20%, 0-5/25%, 0-10/50%, 0-20/100%, 0-25/100%, 0-40/100%, 0-50/100%, 0-70/100%, 0-70/100%, 0-100%		
0-25%]			
0-40%]			
0-50%]			
0-70%				
0-100%	None			

2-component analyzer : CO₂/CH₄

1-component	: CO ₂	2-component: CH ₄
1st range	2nd range (max.)	1st range/2nd range (max.)
0-100ppm	0-1000ppm	0-500/5000ppm, 0-1000/5000ppm, 0-2000/5000ppm, 0-2500/5000ppm, 0-3000/5000ppm, 0-5000ppm
0-200ppm	0-2000ppm	0-500/5000ppm, 0-1000ppm/1%, 0-2000ppm/1%, 0-2500ppm/1%, 0-3000ppm/1%, 0-5000ppm/1%, 0-1%
0-250ppm	0-2500ppm	
0-300ppm	0-2500ppm	
0-500ppm	0-2500ppm	0-500/5000ppm, 0-1000ppm/1%, 0-2000ppm/2%, 0-2500ppm/2%, 0-3000ppm/2%, 0-5000ppm/2%, 0-1/2%, 0-2/10%, 0-3/10%, 0-5/10%, 0-10%
0-500ppm	0-5000ppm	0-1000ppm/1%, 0-2000ppm/2%, 0-2500ppm/2%, 0-3000ppm/2%, 0-5000ppm/2%, 0-1/2%, 0-2/10%, 0-3/10%, 0-5/10%, 0-5/10%, 0-10%
0-1000ppm	0-2500ppm	0-500/5000ppm0-1000ppm/1%, 0-2000ppm/2%, 0-2500ppm/2%, 0-3000ppm/2%, 0-5000ppm/3%, 0-1/3%, 0-2/20%, 0-3/20%, 0-5/20%, 0-10/20%, 0-20%
0-1000ppm	0-5000ppm	0-1000ppm/1%, 0-2000ppm/2%, 0-2500ppm/2%, 0-3000ppm/2%, 0-5000ppm/3%, 0-1/3% 0-2/20%, 0-3/20%, 0-5/20%, 0-10/20%, 0-20%
0-1000ppm	0-1%	0-2000ppm/2%, 0-2500ppm/2%, 0-3000ppm/2%, 0-5000ppm/3%, 0-1/3%, 0-2/20%, 0-3/20%, 0-5/20%, 0-10/20%, 0-20%
0-2000ppm	0-2500ppm	0-500/5000ppm, 0-1000ppm/1%, 0-2000ppm/2%, 0-2500ppm/2%, 0-3000ppm/2%, 0-5000ppm/5%, 0-1/5%, 0-2/20%, 0-3/20%, 0-5/20%, 0-10/20%, 0-20%
0-2000ppm	0-5000ppm	0-1000ppm/1%, 0-2000ppm/2%, 0-2500ppm/2%, 0-3000ppm/2%, 0-5000ppm/5%, 0-1/5%, 0-2/20%, 0-3/20%, 0-5/20%, 0-1/20%, 0-20%
0-2000ppm	0-2%	0-2000ppm/2%, 0-2500ppm/2%, 0-3000ppm/2%, 0-5000ppm/5%, 0-1/5%, 0-2/20%, 0-3/20%, 0-5/20%, 0-10/20%, 0-20%
0-2500ppm	0-5000ppm	0-1000ppm/1%, 0-2000ppm/2%, 0-2500ppm/2%, 0-3000ppm/2%, 0-5000ppm/5%, 0-1/5%, 0-2/20%, 0-3/20%, 0-5/25%, 0-10/25%, 0-20/25%, 0-25%
0-2500ppm	0-2%	0-2000ppm/2%, 0-2500ppm/2%, 0-3000ppm/2%, 0-5000ppm/5%, 0-1/5%, 0-2/20%, 0-3/20%, 0-5/25%, 0-10/25%, 0-20/25%, 0-25%
0-3000ppm	0-2%	0-1000ppm/1%, 0-2000ppm/2%, 0-2500ppm/2%, 0-3000ppm/2%, 0-5000ppm/5%, 0-1/5% 0-2/20%, 0-3/20%, 0-5/25%, 0-10/25%, 0-20/25%, 0-25%
0-5000ppm	0-3%	0.500/5000 ppm, 0.1000 ppm/1%, 0.2000 ppm/2%, 0.2500 ppm/2%, 0.3000 ppm/2%, 0.5000 ppm/2%, 0.1/10%, 0.2/20%, 0.3/20%, 0.5/50%, 0.10/50%, 0.20/50%, 0.25/50%, 0.10/50%, 0.20/50
		0-40/50%, 0-50%
0-5000ppm	0-5%	0-500/5000ppm, 0-1000ppm/1%, 0-2000ppm/2%, 0-2500ppm/2%, 0-3000ppm/2%, 0-5000ppm/2%, 0-1/10%, 0-2/20%, 0-3/20%, 0-5/20%, 0-10/50%, 0-20/50%, 0-25/50%,
		0-40/50%, 0-50%
0-1%	0-10%	0-500/5000ppm, 0-1000ppm/1%, 0-2000ppm/2%, 0-2500ppm/2%, 0-3000ppm/2%, 0-5000ppm/2%, 0-1/10%, 0-2/20%, 0-3/25%, 0-5/50%, 0-10/50%, 0-20/50%, 0-25/50%,
		0-40/50%, 0-50%
0-2%	0-20%	0-500/5000ppm, 0-1000ppm/1%, 0-2000ppm/2%, 0-2500ppm/2%, 0-3000ppm/2%, 0-5000ppm/2%, 0-1/10%, 0-2/10%, 0-3/10%, 0-5/25%, 0-10/100%, 0-20/100%,
		0-25/100%, 0-40/100%, 0-50/100%, 0-70/100%, 0-100%
0-2%	0-10%	0-500/5000ppm, 0-1000ppm/1%, 0-2000ppm/2%, 0-2500ppm/2%, 0-3000ppm/2%, 0-5000ppm/2%, 0-1/10%, 0-2/20%, 0-3/25%, 0-5/50%, 0-10/100%, 0-20/100%,
0-3%		0-25/100%, 0-40/100%, 0-50/100%, 0-70/100%, 0-100%
0-3%	0-25%	0-500/5000ppm, 0-1000ppm/1%, 0-2000ppm/2%, 0-2500ppm/2%, 0-3000ppm/2%, 0-5000ppm/2%, 0-1/10%, 0-2/20%, 0-3/25%, 0-5/25%, 0-10/100%, 0-20/100%,
		0-25/100%, 0-40/100%, 0-50/100%, 0-70/100%, 0-100%
0-5%	0-20%	0-500/5000ppm, 0-1000ppm/1%, 0-2000ppm/2%, 0-2500ppm/2%, 0-3000ppm/2%, 0-5000ppm/2%, 0-1/10%, 0-2/20%, 0-3/25%, 0-5/50%, 0-10/100%, 0-20/100%,
		0-25/100%, 0-40/100%, 0-50/100%, 0-70/100%, 0-100%
0-5%	0-50%	0-1000ppm/1%, 0-2000ppm/2%, 0-2500ppm/2%, 0-3000ppm/2%, 0-5000ppm/2%, 0-1/10%, 0-2/20%, 0-3/25%, 0-5/50%, 0-10/50%, 0-20/100%, 0-25/100%, 0-40/100%,
		0-50/100%, 0-70/100%, 0-100%
0-10%	0-20%	0-500/5000ppm, 0-1000ppm/1%, 0-2000ppm/2%, 0-2500ppm/2%, 0-3000ppm/2%, 0-5000ppm/2%, 0-1/10%, 0-2/20%, 0-3/25%, 0-5/50%, 0-10/100%, 0-20/100%,
		0-25/100%, 0-40/100%, 0-50/100%, 0-70/100%, 0-100%
0-10%	0-50%	0-1000ppm/1%, 0-2000ppm/2%, 0-2500ppm/2%, 0-3000ppm/2%, 0-500ppm/2%, 0-1/10%, 0-2/20%, 0-3/25%, 0-5/50%, 0-10/100%, 0-20/100%, 0-25/100%, 0-40/100%,
0-20%		0-50/100%, 0-70/100%, 0-100%
0-25%		
0-40%		
0-10%	0-100%	0-2000ppm/2%, 0-2500ppm/2%, 0-3000ppm/2%, 0-5000ppm/2%, 0-1/10%, 0-2/10%, 0-3/10%, 0-5/50%, 0-10/100%, 0-20/100%, 0-25/100%, 0-40/100%, 0-50/100%, 0-70/100%, 0-10/100%, 0-10/100%, 0-20/100%, 0-20/100%, 0-40/100%, 0-50/100%, 0-70/100%, 0-10/100%, 0-10/100%, 0-20/100%, 0-20/100%, 0-40/100%, 0-50/100%, 0-70/100%, 0-10/100%, 0-10/100%, 0-20/100%, 0-20/100%, 0-40/100%, 0-50/100%, 0-50/100%, 0-10/100%, 0-20/10
0-20%	0-100%	0-2000ppm/2%, 0-2500ppm/2%, 0-3000ppm/2%, 0-5000ppm/2%, 0-1/10%, 0-2/10%, 0-3/25%, 0-5/50%, 0-10/100%, 0-20/100%, 0-25/100%, 0-40/100%, 0-50/100%, 0-70/100%, 0-10/100%, 0-10/100%, 0-20/100%, 0-20/100%, 0-40/100%, 0-50/100%, 0-70/100%, 0-10/100%, 0-10/100%
0-25%	0-100%	C-2000ppm/2%, 0-2500ppm/2%, 0-3000ppm/2%, 0-5000ppm/2%, 0-1/10%, 0-2/20%, 0-3/25%, 0-5/50%, 0-10/100%, 0-20/100%, 0-25/100%, 0-40/100%, 0-50/100%,
0-40%	10.00%	7-70/100%, 0-100%
0-50%	1	
0-70%	1	
0-100%	None	
0 10070	110110	

1-component	t : NO
1st range	2nd range (max.)
0-200ppm	0-2000ppm
0-250ppm	0-2500ppm
0-300ppm	0-2500ppm
0-500ppm	0-5000ppm
0-1000ppm	0-5000ppm
0-2000ppm	0-5000ppm
0-2500ppm	0-5000ppm
0-3000ppm	0-5000ppm
0-5000ppm	None

-	777 Combination of 10t component 110 and 2110 component Co27 ord component Co				
	2-component	: SO ₂	3-component : CO		
	1st range	2nd range (max.)	1st range/2nd range (max.)		
	0-200ppm	0-2000ppm	0-200/2000ppm, 0-250/2500ppm, 0-300/2500ppm, 0-500/2500ppm, 0-1000/2500ppm, 0-2000/2500ppm, 0-2500ppm		
	0-250ppm	0-2500ppm			
	0-300ppm				
	0-500ppm	0-2500ppm	0-200/2000ppm, 0-250/2500ppm, 0-300/2500ppm, 0-500/5000ppm, 0-1000/5000ppm, 0-2000/5000ppm, 0-5000ppm		
	0-1000ppm				
	0-2500ppm	None			
	0-1000ppm	0-5000ppm	0-500/5000ppm, 0-1000/5000ppm, 0-2000/5000ppm, 0-2500/5000ppm, 0-3000/5000ppm, 0-5000ppm		
	0-2000ppm				
	0-2500ppm				
	0-3000ppm				
	0-5000ppm	None			

1-componen	t : CO2	2-component : CO
1st range	2nd range (max.)	1st range/2nd range (max.)
0-5000ppm	0-3%	0-500/5000ppm, 0-1000ppm/1%, 0-2000ppm/2%, 0-2500ppm/2%, 0-3000ppm/2%, 0-5000ppm/1%, 0-1/5%, 0-2/10%,
0-1%	0-5%	0-3/10%, 0-5/40%, 0-10/70%, 0-20/100%, 0-25/100%, 0-40/100%, 0-50/100%, 0-70/100%, 0-100%
0-2%	0-5%	
0-5000ppm	0-5%	0-500/5000ppm, 0-1000ppm/1%, 0-2000ppm/2%, 0-2500ppm/2%, 0-3000ppm/1%, 0-5000ppm/1%, 0-1/5%, 0-2/10%, 0-3/10%, 0-5/40%, 0-10/50%, 0-20/100%, 0-25/100%, 0-40/100%, 0-50/100%, 0-70/100%, 0-100%
0-1%	0-10%	0-500/5000ppm , 0-1000ppm/1%, 0-2000ppm/1%, 0-2500ppm/1%, 0-3000ppm/1%, 0-5000ppm/1%, 0-1/5%, 0-2/10%, 0-3/20%, 0-5/25%, 0-10/70%, 0-20/100%, 0-25/100%, 0-40/100%, 0-50/100%, 0-70/100%, 0-100%
0-2%	0-20%	0-500/5000ppm , 0-1000ppm/1%, 0-2000ppm/1%, 0-2500ppm/1%, 0-3000ppm/1%, 0-5000ppm/1%, 0-1/5%, 0-2/10%, 0-3/20%, 0-5/40%, 0-10/50%, 0-20/100%, 0-25/100%, 0-40/100%, 0-50/100%, 0-70/100%, 0-100%
0-2%	0-10%	0-500/5000ppm , 0-1000ppm/1%, 0-2000ppm/1%, 0-2500ppm/1%, 0-3000ppm/1%, 0-5000ppm/1%, 0-1/5%, 0-2/10%,
0-3%	0-25%	0-3/20%, 0-5/40%, 0-10/70%, 0-20/100%, 0-25/100%, 0-40/100%, 0-50/100%, 0-70/100%, 0-100%
0-5%	0-50%	
0-10%	0-100%	0-1000ppm/1%, 0-2000ppm/1%, 0-2500ppm/1%, 0-3000ppm/1%,
0-20%		0-5000ppm/5%, 0-1/10%, 0-2/10%, 0-3/20%, 0-5/40%, 0-10/70%,
0-25%		0-20/100%, 0-25/100%, 0-40/100%, 0-50/100%, 0-70/100%, 0-100%
0-40%		
0-50%		
0-70%		
0-100%	None	

СН	4		
	3-component	: CH4	
	1st range	2nd range (max.)	Availability of product
	0-5000ppm	0-5%	Product available only
			when CO analyzer max.
			measuring range is
F			50% or less
	0-1%	0-10%	Product available
	0-2%	0-20%	
	0-3%	0-25%	Product available only
	0-5%	0-10%	when CO analyzer measuring range is 0 to
	0-10%	0-20%	1000ppm or more.
	0-20%	0-25%	Product available only
	0-25%	0-40%	when CO analyzer measuring range is 0 to
	0-40%	0-50%	5000ppm or more.
	0-50%	0-70%	Product available only when CO analyzer
	0-70%	0-100%	measuring range is more than 5000ppm and CO ₂
	0-100%	None	analyzer range is more than 2%.

 $\label{eq:component} \begin{tabular}{ll} 4-component analyzer: NO/SO_2/CO_2/CO>>> Combination of 1st component NO/4th component CO and component 2nd component SO_2/3rd component CO_2 \\ \end{tabular}$

1-component: NO		4-component: CO
1st range	2nd range (max.)	1st range/2nd range (max.)
0-200ppm	0-2000ppm	
0-250ppm	0-2500ppm	0-200/2000ppm, 0-250/2500ppm,
0-300ppm	0-2500ppm	0-300/2500ppm, 0-500/2500ppm,
0-500ppm	0-2000ppm	0-1000/2500ppm, 0-2000/2500ppm,
0-1000ppm	0-2000ppm	0-2500ppm, None
0-2000ppm	None	
0-500ppm	0-5000ppm	
0-1000ppm	0-5000ppm	
0-2000ppm	0-5000ppm	0-500/2500ppm, 0-1000/2500ppm,
0-2500ppm	0-5000ppm	0-2000/2500ppm, 0-2500ppm, None
0-3000ppm	0-5000ppm	
0-5000ppm	None	

	2-component	t analyzer: SO ₂	3-component analyzer: CO2
	1st range	2nd range (max.)	1st range/2nd range (max.)
	0-200ppm	0-2000ppm	
	0-250ppm	0-2500ppm	
	0-300ppm	0-2500ppm	
	0-500ppm	0-5000ppm	0-1/10%, 0-2/20%, 0-3/20%,
	0-1000ppm	0-5000ppm	0-5/50%, 0-10/50%, 0-20/50%,
т	0-2000ppm	0-5000ppm	0-25/50%, 0-40/50%, 0-50%/None
	0-2500ppm	0-5000ppm	
	0-3000ppm	0-5000ppm	
	0-5000ppm	None	

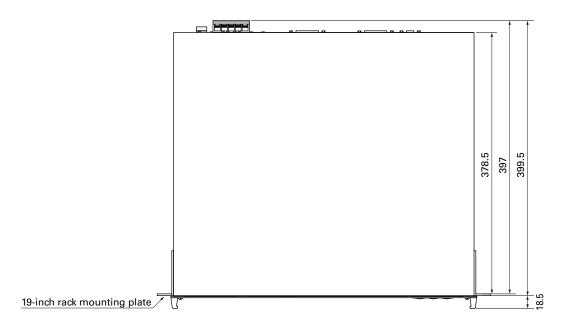
Table 2 Channel (Ch) No. and display/output contents comparison table

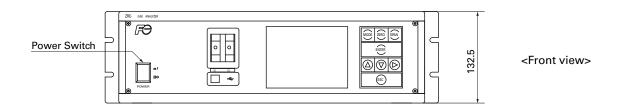
Code symbol				
		21st digit	Display/output contents	
Υ	1 to 4	Υ	Ch1:O2	
Р	Υ	Υ	Ch1:NO	
А	Υ	Υ	Ch1:SO ₂	
D	Υ	Υ	Ch1:CO2	
В	Υ	Υ	Ch1:CO	
Е	Υ	Υ	Ch1:CH4	
F	Υ	Υ	Ch1:NO, Ch2:SO ₂	
G	Υ	Υ	Ch1:NO, Ch2:CO	
J	Υ	Υ	Ch1:CO ₂ , Ch2:CO	
K	Υ	Υ	Ch1:CH4, Ch2:CO	
L	Υ	Υ	Ch1:CO ₂ , Ch2:CH ₄	
N	Υ	Υ	Ch1:NO, Ch2:SO ₂ , Ch3:CO	
Т	Υ	Υ	Ch1:CO ₂ , Ch2:CO, Ch3:CH ₄	
V	Υ	Υ	Ch1:NO, Ch2:SO ₂ , Ch3:CO ₂ , Ch4:CO	
Р	1 to 4	Υ	Ch1:NO, Ch2:O ₂	
Α	1 to 4	Υ	Ch1:SO ₂ , Ch2:O ₂	
D	1 to 4	Υ	Ch1:CO ₂ , Ch2:O ₂	
В	1 to 4	Υ	Ch1:CO, Ch2:O2	
E	1 to 4	Υ	Ch1:CH ₄ , Ch2:O ₂	
F	1 to 4	Υ	Ch1:NO, Ch2:SO ₂ , Ch3:O ₂	
G	1 to 4	Υ	Ch1:NO, Ch2:CO, Ch3:O2	
J	1 to 4	Υ	Ch1:CO ₂ , Ch2:CO, Ch3:O ₂	
K	1 to 4	Υ	Ch1:CH ₄ , Ch2:CO, Ch3:O ₂	
L	1 to 4	Υ	Ch1:CO ₂ , Ch2:CH ₄ , Ch3:O ₂	
N	1 to 4	Υ	Ch1:NO, Ch2:SO ₂ , Ch3:CO, Ch4:O ₂	
T	1 to 4	Υ	Ch1:CO ₂ , Ch2:CO, Ch3:CH ₄ , Ch4:O ₂	
V	1 to 4	Υ	Ch1:NO, Ch2:SO ₂ , Ch3:CO ₂ , Ch4:CO, Ch5:O ₂	
Р	1 to 4	A *	Ch1:NOx, Ch2:O ₂ , Ch3:corrected NOx	
Α	1 to 4	A *	Ch1:SO ₂ , Ch2:O ₂ , Ch3:corrected SO ₂	
В	1 to 4	A *	Ch1:CO, Ch2:O2, Ch3:corrected CO	
F	1 to 4	A *	Ch1:NOx, Ch2:SO ₂ , Ch3:O ₂ , Ch4:corrected NOx, Ch5:corrected SO ₂	
G	1 to 4	A *	Ch1:NOx, Ch2:CO, Ch3:O ₂ , Ch4:corrected NOx, Ch5:corrected CO	
J	1 to 4	A *	Ch1:CO ₂ , Ch2:CO, Ch3:O ₂ , Ch4:corrected CO	
N	1 to 4	A *	Ch1:NOx, Ch2:SO ₂ , Ch3:CO, Ch4:O ₂ , Ch5:corrected NOx, Ch6:corrected SO ₂ , Ch7:corrected CO	
V	1 to 4	A *	Ch1:NOx, Ch2:SO ₂ , Ch3:CO ₂ , Ch4:CO, Ch5:O ₂ , Ch6:corrected NOx, Ch7:corrected SO ₂ , Ch8:corrected CO	
Р	1 to 4	C *	Ch1:NOx, Ch2:O2, Ch3:corrected NOx, Ch4:corrected NOx average	
Α	1 to 4	C *	Ch1:SO ₂ , Ch2:O ₂ , Ch3:corrected SO ₂ , Ch4:corrected SO ₂ average	
В	1 to 4	C *	Ch1:CO, Ch2:O ₂ , Ch3:corrected CO, Ch4corrected CO average	
F	1 to 4	C *	Ch1:NOx, Ch2:SO ₂ , Ch3:O ₂ , Ch4:corrected NOx, Ch5:corrected SO ₂ , Ch6:corrected NOx average,	
			Ch7:corrected SO ₂ average	
G	1 to 4	C *	Ch1:NOx, Ch2:CO, Ch3:O2, Ch4:corrected NOx, Ch5:corrected CO, Ch6:corrected NOx average,	
			Ch7:corrected CO average	
J	1 to 4	C *	Ch1:CO ₂ , Ch2:CO, Ch3:O ₂ , Ch4:corrected CO, Ch5:corrected CO average	
N	1 to 4	C *	Ch1:NOx, Ch2:SO ₂ , Ch3:CO, Ch4:O ₂ , Ch5:corrected NOx, Ch6:corrected SO ₂ , Ch7:corrected CO,	
			Ch8:corrected NOx average, Ch9:corrected SO ₂ average, Ch10:corrected CO average	
V	1 to 4	C *	Ch1:NOx, Ch2:SO ₂ , Ch3:CO ₂ , Ch4:CO, Ch5:O ₂ , Ch6:corrected NOx, Ch7:corrected SO ₂ , Ch8:corrected CO,	
			Ch9:corrected NOx average, Ch10:corrected SO ₂ average ₂ , Ch11:corrected CO average	
		* \//ban +b	e 21st digit code is Δ or C the component of the NO analyzer is displayed as NOv	

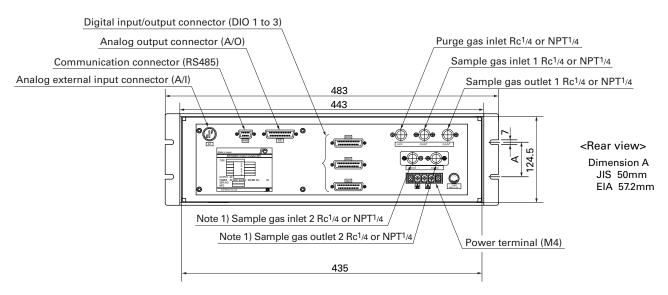
^{*} When the 21st digit code is A or C, the component of the NO analyzer is displayed as NOx.

OUTLINE DIAGRAMS (Unit:mm)

<Top view>







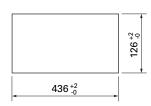
Note 1) Used for special case.

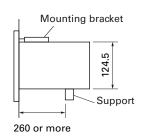
Mounting method

The analyzer weight should be supported at the bottom of the case.

Panel mounting type

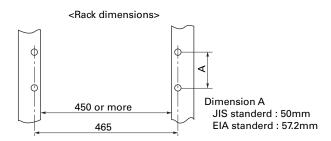
<Panel cutout dimensions>

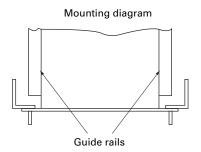


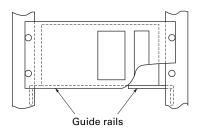


* 70% or more of the analyzer weight should be supported at the bottom of the case. (In case of mounting panel or 19-inch rack provide a support at the end of casing.)

19-inch rack mounting type








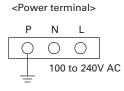
EXTERNAL CONNECTION

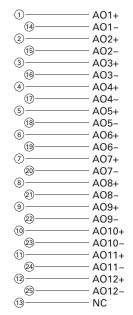
<Analog output> A/O connector



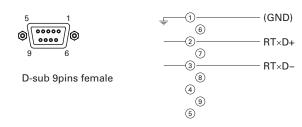
D-sub 25pins female

* In standard, displayed Channel No. and Analog Output No. are same.

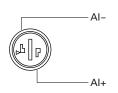




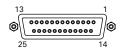
<RS485 communication signal>



<Analog input> A/I connector (O2 signal input)



<Digital I/O> DIO 1 to 3 connector (option)



D-sub 25pins female

* DIO 1 to 3 are all as same connector.

Contents of digital input signal

DI1	Remote hold	
DI2	Average value reset	
DI3	A. cal. start	
DI4	A. zero. cal. start	
DI5	Remote range Ch1	
DI6	Remote range Ch2	
DI7	Remote range Ch3	
DI8	Remote range Ch4	
DI9	Remote range Ch5	

DIO1 DIO2 DIO3 connector connector connector 1 DI1+ DI4+ DI7+ -(14) DI1-DI4-DI7-Digital input 2 DI2+ DI5+ DI8+ OFF: 0V -(15) DI2-DI5-DI8-ON: 12 to 24V DC -(3)-DI3+ DI6+ DI9+ -(16) DI3-DI6-DI9-4 NC -⊕ com DO1 DO6 DO11 -(5) NO -® NC DO2 DO7 DO12 6 com -19 NO Digital output 7 NC max. contact load -@ com DO3 D08 DO13 rating 24V DC/1A -(8) NO -20 NC 9 com DO4 DO9 DO14 -22 NO -10 NC −3 com DO5 DO10 DO15 11) NO 24) 12 25) 13)

Contents of digital output signal

	Independent on the number of component	1-component analyzer		2-component analyzer	3-component analyzer
22th digit →	A,C	B,E	D,F,G,H	B,D,E,F,G,H	B,D,E,F,G,H
DO1	Instrument error	Instrument error	Instrument error	Instrument error	Instrument error
DO2	Calibration error	Calibration error	Calibration error	Calibration error	Calibration error
DO3		A.cal.status	(A.cal.status)	(A.cal.status)	(A.cal.status)
DO4		For zero gas	(For zero gas)	(For zero gas)	(For zero gas)
DO5		For span gas Ch1	(For span gas Ch1)	(For span gas Ch1)	(For span gas Ch1)
DO6	(Alarm1)	(Alarm1)		(For span gas Ch2)	(For span gas Ch2)
D07	(Alarm2)	(Alarm2)			(For span gas Ch3)
DO8	(Alarm3)	(Alarm3)			(Range identification Ch1)
DO9	(Alarm4)	(Alarm4)		(Range identification Ch1)	(Range identification Ch2)
DO10	(Alarm5)	(Alarm5)	Range identification Ch1	(Range identification Ch2)	(Range identification Ch3)
DO11			(Alarm1)	(Alarm1)	(Alarm1)
DO12			(Alarm2)	(Alarm2)	(Alarm2)
DO13			(Alarm3)	(Alarm3)	(Alarm3)
DO14			(Alarm4)	(Alarm4)	(Alarm4)
DO15			(Alarm5)	(Alarm5)	(Alarm5)

The items in the parentheses may not be available depending on the selected type on 22th digit.

The normal open side (NO) of digital output is close when the function is active without range ID.

In case of range ID, normal open (NO) side is close with Lo-range.

The normal close (NC) side is close with Hi-range.

	4-component analyzer				5-component analyzer		
22th digit →	B,E	D,F	G	Н	B,E	D,F	G
DO1	Instrument error	Instrument error	Instrument error	Instrument error	Instrument error	Instrument error	Instrument error
DO2	Calibration error	Calibration error	Calibration error	Calibration error	Calibration error	Calibration error	Calibration error
DO3	A.cal.status		A.cal.status	A.cal.status	A.cal.status		A.cal.status
DO4	For zero gas		For zero gas	For zero gas	For zero gas		For zero gas
DO5	For span gas Ch1		For span gas Ch1	For span gas Ch1	For span gas Ch1		For span gas Ch1
DO6	For span gas Ch2		For span gas Ch2	For span gas Ch2	For span gas Ch2	Range identification Ch1	For span gas Ch2
D07	For span gas Ch3	Range identification Ch1	For span gas Ch3	For span gas Ch3	For span gas Ch3	Range identification Ch2	For span gas Ch3
DO8	For span gas Ch4	Range identification Ch2	For span gas Ch4	For span gas Ch4	For span gas Ch4	Range identification Ch3	For span gas Ch4
DO9		Range identification Ch3		Range identification Ch1	For span gas Ch5	Range identification Ch4	For span gas Ch5
DO10		Range identification Ch4		Range identification Ch2		Range identification Ch5	
DO11	(Alarm1)	(Alarm1)		(Alarm1)	(Alarm1)	(Alarm1)	Range identification Ch1
DO12	(Alarm2)	(Alarm2)	Range identification Ch1	(Alarm2)	(Alarm2)	(Alarm2)	Range identification Ch2
DO13	(Alarm3)	(Alarm3)	Range identification Ch2	(Alarm3)	(Alarm3)	(Alarm3)	Range identification Ch3
DO14	(Alarm4)	(Alarm4)	Range identification Ch3	Range identification Ch3	(Alarm4)	(Alarm4)	Range identification Ch4
DO15	(Alarm5)	(Alarm5)	Range identification Ch4	Range identification Ch4	(Alarm5)	(Alarm5)	Range identification Ch5

SCOPE OF DELIVERY

- Gas analyzer ... 1 unit
- Replacement fuse (250V, 2A AC, delay type) ... 2 pcs
- Instruction manual ... 1 copy
- Connector for I/O connection ... 1 set
- Panel mounting fixtures (in case panel mounting) ... 2 pcs

ORDERING INFORMATION

- 1. Code symbols
- 2. Application and composition of sample gas

Zirconia O2 analyzer (to be purchased separately)

Measuring method:

Zirconia system

Measurable component and measuring range:

Measurable	component	Range
O ₂	Oxygen	0 to 25vol%

Repeatability: Within ± 0.5% of full scale Linearity: Within ± 1% of full scale Zero drift: Within ± 1% of full scale/week Span drift: Within ± 2% of full scale/week

Response time: Approx. 20 seconds (for 90% response)

Measured gas flow rate:

 $0.5 \pm 0.25 L / min$

Notes:

- If process gas is combustible, measurement error may occur due to oxygen contained in the process gas.
- If process gas is corrosive (for example, SO2 beyond 250 ppm range), the service life of zirconia sensor may be shortened.

Gas inlet/outlet size:

Rc1/4 or NPT1/4

Power supply:

Rated voltage; 100 to 115V AC or 200 to 240V AC

Rated frequency; 50Hz/60Hz

Max. rated power; 215VA (at start up)

65VA (during normal operation)

Enclosure: Steel casing, for indoor application Indication: Temperature indication (LED)

Temperature alarm output:

Contact output 1 from A contact,

Contact capacity 220V AC, 1A (resistive load)

Outer dimensions (H x W x D):

141 x 170 x 190mm Weight: Approx. 3kg

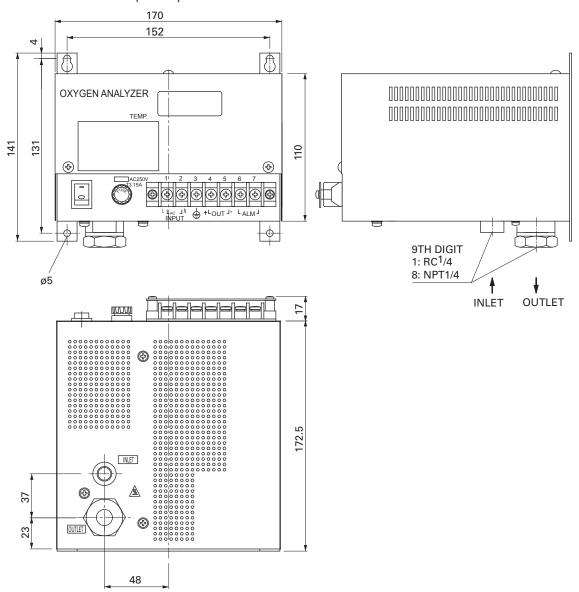
Finish color: Munsell 5Y 7/1



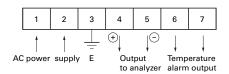
CODE SYMBOLS

1 2 3 4 5 6 7 8	9 10 11 12 13	
Z F K 7 Y Y 4 -	· YOYY	Description
7YY		Measuring method Zirconia method
9 B C		Power supply 100 to 115V AC 50/60Hz(Standard) 200 to 240V AC 50/60Hz(Standard) 200 to 240V AC 50/60Hz(CE mark)
	18	Gas inlet/outlet size Rc ¹ / ₄ NPT ¹ / ₄

OUTLINE DIAGRAM (Unit:mm)



EXTERNAL CONNECTION DIAGRAM



Information in this catalog is subject to change without notice. Read the instruction manuals thoroughly before using the products.



Gate City Ohsaki, East Tower, 11-2, Osaki 1-chome, Shinagawa-ku, Tokyo 141-0032, Japan

Phone: +81-3-5435-7111 www.fujielectric.com

www.fujielectric.com/products/instruments/